

POLARIS **GENERAL**

05 CHOOSE YOUR GENERAL MODEL

- 06 FEATURES
- 09 VEHICLE SPECIFICATIONS

10 ACCESSORIES

- 10 WINDSHIELDS & REAR PANELS
- 12 DOORS
- 14 ROOFS
- 15 VEHICLE & RIDER PROTECTION
- 16 STORAGE
- 19 CAB COMFORT
- 20 HUNT
- 22 AUDIO
- 24 LIGHTING
- 26 WHEELS & TYRES
- 34 WINCHES
- 35 PLOWS & TRACKS

2024 LINEUP

GENERAL



GENERAL 1000 SPORT

GENERAL XP




GENERAL XP 1000 SPORT









CHOOSE YOUR GENERAL MODEL

GENERAL 1000 SPORT



GENERAL XP 1000 SPORT



GENERAL XP 4 1000 SPORT



FEATURES





GENERAL 1000 SPORT



1000 STANDARD FEATURES:

- Premium Half Doors
- ZF Sachs Twin Tube Shocks
- Sport Chassis
- 27" CST Clincher Tyres

GENERAL XP 1000 SPORT



- 30" Pro Armor Crawler XG Tyres
- Walker Evans Velocity Series Shocks
- Polaris HD 2,041 KG Winch
- Poly Sport Roof
- Low-Profile Sport Bumper



















WORK AND PLAY









GENERAL 1000 SPORT

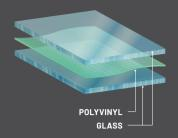
GENERAL XP 1000 SPORT

GENERAL XP 4 1000 SPORT

HORSEPOWER	100 HP	100 HP	100 HP	
DISPLACEMENT	999 cc	999 cc	999 cc	
DRIVE SYSTEM	True On-Demand AWD/2WD/ VersaTracTurf Mode	True On-Demand AWD/2WD/ VersaTracTurf Mode	True On-Demand AWD/2WD/ VersaTracTurf Mode	
ENGINE BRAKING SYSTEM / ACTIVE DESCENT CONTROL	Not Equipped / Not Equipped	Not Equipped / Not Equipped	Not Equipped / Not Equipped	
FRONT SUSPENSION	Dual A-Arm with Stabilizer Bar, 31.1 cm Travel	Long Travel, High Clearance Dual A-Arm with Stabi- lizer Bar, 35.6 cm Travel	Long Travel, High Clearance Dual A-Arm with Stabilizer Bar, 35.6 cm Travel	
REAR SUSPENSION	Dual A-Arm with Stabilizer Bar, IRS 33.5 cm Travel	Long Travel, High Clearance Dual Arm IRS with Stabilizer Bar, 35.6 Travel	Long Travel, High Clearance Dual Arm IRS with Stabilizer Bar, 35.6 cm Travel	
WHEELBASE	206 cm	211 cm	292 cm	
TYRES	27" CST Clincher	30" Pro Armor Crawler XGF	30" Pro Armor Crawler XGF	
DRY WEIGHT	645 kg	750 kg	885 kg	
OVERALL VEHICLE SIZE (L X W X H)	295.6 x 158.7 x 187 cm	300 x 162.5 x 190.5 cm	381.5 x 162.5 x 195.1 cm	
GROUND CLEARANCE	30.5 cm	34.3 cm	34.3 cm	
SEATING CAPACITY	2	2	4	
FUEL CAPACITY	35.9 L	35.9 L	35.9 L	
FRONT/REAR RACK OR BOX CAPACITY	N.A / 272 kg Rear Dumping Box	N.A / 272 kg Rear Dumping Box	N.A / 272 kg Rear Dumping Box	
PAYLOAD CAPACITY	499 kg	499 kg	499 kg	
HITCH TOWING RATING	680 kg	680 kg	680 kg	
ELECTRONIC POWER STEERING	Standard	High Output EPS	High Output EPS	

WINDSHIELDS

Keep the elements out and control air flow into the cab.



GLASS vs POLY

Superior optical clarity (automotive level)

Scratch-resistant

Curved to fit, seals tight

Cold weather / heavy duty

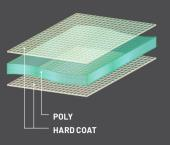
Wiper-ready

Lightweight, flexible,

easy to store/remove

Tight seal keeps out rain and dust

Hard Coat: 30x more scratch resistance than regular poly



GLASS



TIP-OUT WINDSHIELD - GLASS TOP SELLER

» 2881108

GENERAL XP 1000/4 '20-24 GENERAL 1000/4 '16-24



LR LRSE

FULL WINDSHIELD - GLASS TOP SELLER

» 2889064

GENERAL XP 1000/4 '20-24 GENERAL 1000/4 '16-24



WINDSHIELD WIPER & WASHER SYSTEM TOP SELLER

» 2881090

GENERAL XP 1000/4 '20-24 GENERAL 1000/4 '16-24

HARD COAT POLY



VENTED WINDSHIELD -HARD COAT POLY

» 2884223

GENERAL XP 1000/4 '20-24 GENERAL 1000/4 '16-24



Integrated vents give you the ability to add extra airflow on hot summer days or defrost your windshield on the coldest winter mornings



FLIP-DOWN WINDSHIELD - HARD COAT POLY

» 2889156

GENERAL XP 1000/4 '20-24 GENERAL 1000/4 '16-24



Offers fully-sealed or flipped-down venting options.
Upper half detaches, leaving lower half for protection with maximum ventilation.



FULL WINDSHIELD -HARD COAT POLY

» 2884337

GENERAL XP 1000/4 '20-24 GENERAL 1000/4 '16-24







AIRTIGHT GASKET SEAL

POLY



尽 垛赔

HALF WINDSHIELD - POLY

» 2881111

GENERAL XP 1000/4 '20-24 GENERAL 1000/4 '16-24



REAR PANELS

Turbulent air forms above the cargo bed and behind the cab when you add a windshield. This swirl can carry dirt, dust, leaves, and rain into the cab. Eliminate this phenomenon and control the swirl by installing a rear panel.



ADD A REAR PANEL TO REDUCE

DUST
SWIRL





REAR PANEL - GLASS TOP SELLER

» 2881113

GENERAL XP 1000/4 '20-24 GENERAL 1000/4 '16-24



LR LRSE

REAR PANEL - POLY TOP SELLER

» 2881112

GENERAL XP 1000/4 '20-24 GENERAL 1000/4 '16-24



PREMIUM POLY FULL DOORS

- Impact and scratch-resistant tempered glass
- Fully-sealed design keeps elements out for a premium in-cab environment
- Hinged window adjustability
- Soft-touch, easy-to-clean premium interior liner

A 2-SEAT

- Six-way glass window adjustability
- »2889809 GENERAL XP 1000/4 '20-24 GENERAL 1000/4 '16-24



- · Push-out windows
- · Kit includes B-pillar cover seal
- » 2889810

GENERAL XP 4 1000 '20-24 GENERAL 4 1000 '17-24



WINDSHIELDS & REAR PANELS

RS F

ROOFS & PROTECTION

STORAGE, CAB COMFORT & HUNT

AUDIO

LIGHTING

VIG WHEELS & TYRES

WINCHES, PLOWS & TRACKS



- Durable, rugged canvas stitched over a robust steel frame
- Lightweight, UV-resistant construction
- Retention straps for increased strength
- Zipper windows for increased venting options
- Mounts easily by drilling into stock doors (drill hole plugs included)



»2882548

GENERAL XP 1000 '20-24 GENERAL 1000 '18-24 NOT SHOWN
4-SEAT

»2883453

GENERAL XP 4 1000 '20-24 GENERAL 4 1000 '18-24







ALUMINUM vs POLY

High protection strength

Lower profile Sleek style Water run-off

Pre-existing mounting features

Liner ready

Lightweight

PREMIUM ROOF - POLY

»2883800

2-SEAT

» 2881105

ROOF - ALUMINUM

GENERAL XP 1000 '20-24 GENERAL 1000 '16-24

GENERAL XP 1000 '20-24 GENERAL 1000 '16-24



SPORT ROOF - POLY

GENERAL XP 1000 '20-24

GENERAL 1000 '16-24

» 2883780

INCLUDES



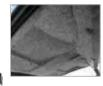


4-SEAT

PREMIUM ROOF - POLY

»2883801

GENERAL XP 4 1000 '20-24 GENERAL 4 1000 '17-24



INCLUDES PREMIUM ROOF LINER

TOP SELLER **SPORT ROOF - POLY**

» 2883781

GENERAL XP 4 1000 '20-24 GENERAL 4 1000 '17-24

POLY ROOF LINER

»2883802

GENERAL XP 4 1000 '20-24 GENERAL 4 1000 '17-24

Compatible with Sport Roof -Poly (2883781), sold separately



EXPANSION ANCHOR MOUNTS Tough expansion anchor mounts allow for quick install of rock sliders and bumpers without damaging the vehicle's frame.





FENDER FLARES / A-ARM GUARDS

A XL FENDER FLARES

»FRONT & REAR • 2884220

GENERAL 1000/4 '16-24 STANDARD ON GENERAL XP MODELS

Not compatible with Low Profile Rock Sliders

B HIGH CLEARANCE A-ARM GUARDS

»FRONT • 2884221

GENERAL XP 1000/4 '20-24

»REAR • 2884222

GENERAL XP 1000/4 '20-24

ROCK SLIDERS

© EXTREME KICK-OUT ROCK SLIDERS

- Compatible with XL Fender Flares
- »2-SEAT 2881101

GENERAL XP 1000 '20-24 GENERAL 1000 '16-24

» 4-SEAT • 2881992 GENERAL XP 4 1000 '20-24 GENERAL 4 1000 '17-24

Not compatible with XL Fender Flares

» 2881102 NOT SHOWN

GENERAL 1000 '16-24

LOW PROFILE ROCK SLIDERS

(3) SPORT UPPER FRONT BUMPER

GENERAL XP 1000/4 '20-24 GENERAL 1000/4 '16-24

» 2881094 TOP SELLER

GENERAL 1000/4 '16-24

GENERAL XP 1000/4 '20-24

SPORT BUMPERS

Requires Sport Low Profile Front Bumper Not compatible with Front Hood Storage Rack (2889157)

SPORT LOW PROFILE FRONT BUMPER

SPORT REAR BUMPER

» 2884345 NOT SHOWN

GENERAL XP 1000/4 '20-24 GENERAL 1000/4 '16-24





DOORS



REAR BED RACK



以 點點

REAR BED RACK

- The ultimate modular load carrying solution
- Strong, lightweight aluminum construction tested in the harshest conditions
- Quickly adapt your vehicle from workday to weekend with a wide array of Rhino-Rack attachments
- » 2889443

GENERAL XP 1000/4 '20-24 GENERAL 1000/4 '16-24

ATTACHMENTS



GUN MOUNTING BRACKET

 Mount Kolpin Stronghold Gun Boots to Rhino-Rack systems when paired with Auto-Latch Mount (2884106), sold separately

» 2889327

GENERAL XP 1000/4 '20-24 GENERAL 1000/4 '16-24

See P. 22 for more hunt information



TRACTION BOARD MOUNT

- Strong, durable and easy to attach
- Traction boards sold separately
- » 2889530

GENERAL XP 1000/4 '20-24 GENERAL 1000/4 '16-24



EYELET TIE-DOWNS

- Attach in multiple locations on the platform for additional tie-down points
- Anti-corrosive, galvanized steel for heavy duty strength
- Includes one set with hardware (straps not included)
- » 2889527

GENERAL XP 1000/4 '20-24 GENERAL 1000/4 '16-24



CARGO CORNER BRACKET

- Mount a NorthStar cooler or toolbox to the platform and save space inside the vehicle (straps not included)
- A unique, anti-rotation nut offers maximum security
- » 2889531

GENERAL XP 1000/4 '20-24 GENERAL 1000/4 '16-24



MULTI-PURPOSE TOOL HOLDER

- Carry and protect tools, paddles and more
- Ratchet-locking mechanism for quick release and rubber inserts that secure gear into place
- » 2889528

GENERAL XP 1000/4 '20-24 GENERAL 1000/4 '16-24



200L LUGGAGE BAG

- Carry bulky, lightweight gear in this tear- and weather-resistant canvas bag
- » 2889881

GENERAL XP 1000/4 '20-24 GENERAL 1000/4 '16-24



HIGH LIFTING JACK MOUNT

- Simple, quick install with durable brackets
- Rugged, non-corrosive powder-coated steel stands up to the harshest conditions
- .. 2000EZZ

GENERAL XP 1000/4 '20-24 GENERAL 1000/4 '16-24

DOORS

STORAGE





A REAR ADVENTURE RACK

- Mount is solid, does not fold
- » 288511

GENERAL XP 1000/4 '20-24 GENERAL 1000/4 '16-24

See P. 23 for more info

尽 場際

B KOLPIN STRONGHOLD MOUNT

» 2885114

GENERAL XP 1000/4 '20-24 GENERAL 1000/4 '16-24

See P. 23 for more info

G CARGO BED MAT

» 2881933

GENERAL XP 1000/4 '20-24 GENERAL 1000/4 '16-24

D TIP-DOWN HEADACHE RACK

» 2882144

GENERAL XP 1000/4 '20-24 GENERAL 1000/4 '16-24

Not compatible with Kolpin Stronghold Mount (2885114)



» 2881547

GENERAL XP 1000/4 '20-24 GENERAL 1000/4 '16-24

Not compatible with Kolpin Stronghold Mount (2885114)









EASILY
RECONFIGURE
FOR ANY TASK OR
ANY TRAIL



» 2881527

GENERAL XP 1000/4 '20-24 GENERAL 1000/4 '16-24

Includes all mounting hardware for secure installation



D-RINGS TOP SELLER

» 2881545

GENERAL XP 1000/4 '20-24 GENERAL 1000/4 '16-24



FIRE EXTINGUISHER HOLDER

» 2882158

GENERAL XP 1000/4 '20-24 GENERAL 1000/4 '16-24

Fits most 8.25 cm fire extinguishers (not included)



CAB COMFORT



TOP SELLER

8-VENT HEATER AND DEFROST SYSTEM



GENERAL XP 1000/4 '20-24 GENERAL 1000/4 '16-24

Not Compatible with Rockford Fosgate Stage 4 Audio Kits

Audio Bracket (2885112) required to install heater on vehicles with RIDE COMMAND and audio, sold separately



CONVEX REAR VIEW MIRROR

»2881540


GENERAL XP 1000/4 '20-24 GENERAL 1000/4 '16-24



HORN KIT

»2890589

GENERAL XP 1000/4 '20-24 GENERAL 1000/4 '16-24



MULTI-FUNCTION CAB LIGHT

- LED dome light provides white, red, green and blue lighting options
- Removable to use as flashlight, battery-operated, recharges when vehicle is on

GENERAL XP 1000/4 '20-24 GENERAL 1000/4 '19-24



WINDSHIELD WIPER AND WASHER SYSTEM



GENERAL XP 1000/4 '20-24 GENERAL 1000/4 '16-24

SEE P. 12 FOR

WINDSHIELDS



- Mounts on any vehicle that is equipped with doors
- Fully adjustable and can fold in to prevent being struck
- »2889243

GENERAL XP 1000/4 '20-24 GENERAL 1000/4 '16-24



FLOOR MATS

»2881934

GENERAL XP 1000/4 '20-24 GENERAL 1000/4 '16-24

ELECTRICAL INSTALLS MADE EASY WITH

PLUG & PLAY



- To install accessories, simply plug the harness into the Polaris PULSE bar
- No need to remove nuts and stack wire terminals like a three-post terminal setup
- By plugging in your accessories, a secure connection is guaranteed every time

POLARIS PULSE LED LIGHT BAR HARNESS

- Required to easily add electric components
- »2883785

GENERAL XP 1000/4 '20-24 GENERAL 1000/4 '19-24



KOLPIN STRONGHOLD CASES & MOUNTS



KOLPIN STRONGHOLD GUN BOOT XL

- Includes zippered internal liner
- Lockable
- »2882036

GENERAL XP 1000/4 '20-24 GENERAL 1000/4 '16-24

Auto-Latch Mount (2883970 or 2884106) required, sold separately



KOLPIN STRONGHOLD AUTO-LATCH MOUNT

» 2884106

GENERAL XP 1000/4 '20-24 GENERAL 1000/4 '16-24



KOLPIN STRONGHOLD GUN BOOT L

» 2882426

GENERAL XP 1000/4 '20-24 GENERAL 1000/4 '16-24

Auto-Latch Mount (2883970 or 2884106) required, sold separately



KOLPIN STRONGHOLD AUTO-LATCH DOUBLE GUN BOOT MOUNT

»2883970

GENERAL XP 1000/4 '20-24 GENERAL 1000/4 '16-24

RHINO-RACK® MOUNT



GUN MOUNTING BRACKET

- Bracket used to mount Kolpin Stronghold Gun Boots to Rhino-Rack systems when paired with Auto-Latch Mount (2884106), sold separately
- »2889327

GENERAL XP 1000/4 '20-24 GENERAL 1000/4 '16-24

See P. 18 for more Rhino-Rack® products



STORAGE



REAR ADVENTURE RACK

- Take more gear with integrated MOLLE panels and Lock & Ride installation
- 28 L or 57 L Polaris coolers will still fit in bed with rack installed
- · Compatible with (1) Kolpin Stronghold Mount
- » 2885113

GENERAL XP 1000/4 '20-24 GENERAL 1000/4 '16-24

KOLPIN STRONGHOLD MOUNT

- Kolpin Stronghold mount for attaching gun boots or other Kolpin Stronghold items to the Rear Adventure Rack
- » 2885114

GENERAL XP 1000/4 '20-24 GENERAL 1000/4 '16-24

KOLPIN RHINO GRIPS

IDEAL FOR BOWS & UNCASED GUNS



以 器器

RHINO GRIP PRO

» 2884107

GENERAL XP 1000/4 '20-24 GENERAL 1000/4 '16-24



R LASE

RHINO GRIP XLR - DOUBLES

» 2889166

GENERAL XP 1000/4 '20-24 GENERAL 1000/4 '16-24



尽 場際

RATCHETING RHINO GRIP

» 2881575

GENERAL XP 1000/4 '20-24 GENERAL 1000/4 '16-24



RHINO GRIP PRO REPLACEMENT RUBBER STRAPS (2)

»2884109

GENERAL XP 1000/4 '20-24 GENERAL 1000/4 '16-24



RHINO GRIP XLR REPLACEMENT RUBBER STRAPS (2)

»2889204

GENERAL XP 1000/4 '20-24 GENERAL 1000/4 '16-24













An industry first. A true factory installed integrated off-road audio system. Rockford Fosgate partnered with Polaris to purpose build the highest performing system specifically for the GENERAL platform. Tuned and rider-centric to create a class leading audio experience that is second to none.





STAGE 1 AUDIO KIT

PMX-P2 HEAD UNIT & FRONT **COAXIAL SPEAKERS & ANTENNA**

- 6.86 cm full color display with AM/FM/WB tuner, Pandora Control and Bluetooth Connectivity
- 50 Watt 16.51 cm front coaxial speakers with enclosures and grilles
- »2884282

GENERAL XP 1000/4 '20-24 GENERAL 1000/4 '20-24





STAGE 3 PMX AUDIO KIT + REAR SPEAKERS

REAR COAXIAL SPEAKERS & AMP

- Two, 50 Watt 16.51 cm rear coaxial speakers with enclosures and grilles
- 400 Watt 4-channel full range amplifier
- IP67 Rating delivering water resistance and dust protection
- » 2885162

GENERAL XP 1000/4 '20-24 GENERAL 1000/4 '16-24





STAGE 3 RIDE COMMAND AUDIO KIT + REAR SPEAKERS

FRONT & REAR COAXIAL SPEAKERS, ANTENNA & AMP

- Two, 50 Watt 16.51 cm front and rear coaxial speakers with enclosures and grilles
 - 400 Watt 4-channel full range amplifier
 - IP67 Rating delivering water resistance and dust protection

» 2885163

GENERAL XP 1000/4 '20-24 GENERAL 1000/4 '16-24

Requires 7" Display with RIDE COMMAND (2884072) & 7" Display Mount Kit (2884283), both sold separately





STAGE 4 UPGRADE POWERED SUBWOOFER

- Compatible with Stage 1 and Stage 2 PMX-P2 Audio Kits
- 400 Watt 25.4 cm subwoofer
- Compatible with Stage 1 and Stage 3 Audio Kits
- »2889306

GENERAL XP 1000/4 '20-24 GENERAL 1000/4 '16-24

Not Compatible with Heater Kit (2881316) Requires RIDE COMMAND. For use with PMX, substitute for 2889053



BUILD YOUR SOUND

HEAD UNIT:

PMX-P2

AUDIO:

STAGE 1 AUDIO KIT

STAGE 3 + 4 UPGRADES

XP

DELUXE

STAGE 1 AUDIO KIT WITH PMX-P2 **HEAD UNIT INSTALLED**

OPTIONAL SUBWOOFER

PREMIUM DELUXE

STAGE 1 AUDIO KIT

PMX HEAD UNIT + FRONT COAXIAL SPEAKERS + ANTENNA 2884282

STAGE 3 + REAR SPEAKERS UPGRADE

REAR SPEAKERS, AMP + **AUDIO BRACKET** 2885162

STAGE 4 UPGRADE

SUBWOOFER 2889306

Not compatible with 8-Vent Heater & Defrost System (2881316)

Requires RIDE COMMAND. For use with PMX, substitute for 2889053

RIDE COMMAND

STAGE 3 RIDE COMMAND AUDIO KIT

RIDE COMMAND + STAGE 3 AUDIO SYSTEM BY **ROCKFORD FOSGATE**

INSTALLED

To add 8-Vent Heater & Defrost System (2881316), Subwoofer must be removed and Amp Relocation Bracket (2885112) must be installed

7" DISPLAY WITH RIDE COMMAND*

2884072

7" DISPLAY MOUNT KIT

2889338

2020-2024 MODELS

STAGE 3 UPGRADE

REAR SPEAKERS, AMP + AUDIO BRACKET 2885163

STAGE 4 UPGRADE

SUBWOOFER 2889306

Not compatible with 8-Vent Heater & Defrost System (2881316)



MOUNTS PERFECTLY

Designed for your Polaris Engineered bumper, roof or other mounting point

ADVANCED TECH

RIGID lights are driven by Aluminum PCB Smart Boards, 6063-T5 aircraft aluminum extruded housings and Tiger Drylac UV protection polyester powdercoating.

FIGD.

EXCLUSIVE OPTICS

RIGID invests heavily in optical science and has patented multiple optics and optics systems, maximizing light output and efficiency.

LIGHT BAR TYPES



SR-SERIES PRO

Sleek, powerful, low-profile (under 5 cm tall). Lights extreme distances with low energy usage.

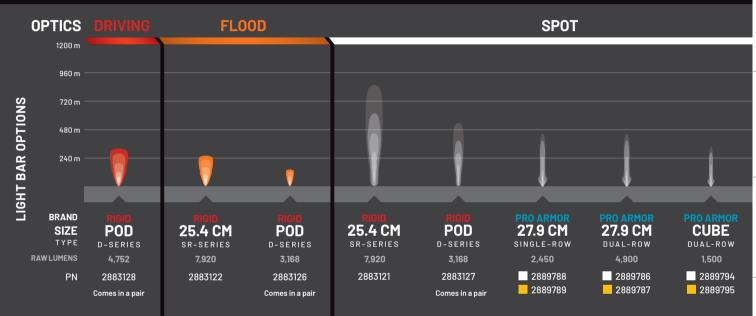
Available in 25.4 cm & 81.3 cm



D-SERIES PRO

Compact to fit almost anywhere with high output and low energy usage.

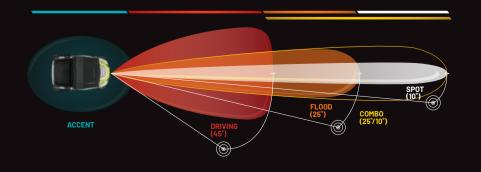
Available in Driving, Flood & Spot



BUILD YOUR VISION

Consider the optics, angle & how you will use your vehicle to choose the right light or set of lights.

OPTICS LIGHT ANGLE	ACCENT	DRIVING (45°)	FL00D (25°)	SP0T (10°)	COMBO (25°/10°)
DRIVING SPEED	All	Slow to medium	Slow to medium	High	All
BEAM	Diffused glow	Extra-wide	Wide/shorter Concentrated/long		Inner spot & outer flood
RECOMMENDED MOUNTING	Low/wheel well	All points	Low/rear	High points	All points
TERRAIN & RIDING STYLE	Added style & personalization in any terrain	All riding & utility	Wide-open terrain or trails & utility	Trail & tight conditions	All riding & utility



MAX PERFORMANCE

Validated to work as hard as your machine does

DOESN'T OVERTAX Trust it to work when you need it to

PRO ARMOR.

RUGGED CONSTRUCTION

Pro Armor lights are designed to be big and beefy with an aggressive style all their own, and housed in IP67 marine-grade rated UV polyester powdercoating.

MASSIVELY BRIGHT

Pro Armor builds bright lights designed for any riding experience.

All that power is directed through heat dissipating aluminum for streamlined heat management.



DUAL-ROW LED

The most spread and farthest illumination downrange. Easy to mount.

Available in 27.9 cm & 78.7 cm



SINGLE-ROW LED

Powerful, compact, low-profile light bars with sleek look.

Available in 27.9 cm, 50.8 cm, & 101.6 cm



CUBE LED

Small size allows mounting in strategic locations for added lighting.

Available in Spot



ADD A HARNESS TO MOUNT YOUR LIGHTS

	LIGHT BAR SET-UPS						
MODEL	1 LIGHT IN 1 LOCATION ON 1 SWITCH	2 LIGHTS IN 2 LOCATIONS ON 1 SWITCH					
2019-2024 ALL MODELS	POLARIS PULSE LED LIGHT BAR HARNESS 2883785	POLARIS PULSE LED LIGHT BAR HARNESS 2883785 Y-HARNESS 2879860					

⚠ No battery connection cables required on any model/model year GENERAL 1000.





LIGHT BAR MOUNT

- Optional cast mount for added style
- Compatible with all Pro Armor light bars
- »2890053



DIMENSIONS	USAGE	TREAD DEPTH	TYRE WEIGHT	PLY RATING	SIDEWALL BELTS	LOAD RATING
30" × 10" R15 Part Number	FRONT/ REAR	16 mm	18 kg	8	3	499 kg
TYRE TYRE WHEEL HEIGHT WIDTH DIAMETER	Where can you use the tyre	Deeper treads have more grip in all conditions	A lighter tyre makes for improved vehicle performance	Indicates tyre puncture-resistance	Increase your resistance to sidewall punctures	How much weight can the tyre handle

WAYS TO SHOP >>>

TYRES BY SIZE



27"	28"	29"	30"
HARVESTER	ATTACK 2.0	DUAL-THREAT	ATTACK 2.0
MUD XC	CRAWLER XG	HD-K	CRAWLER AT
TREKKER	CRAWLER XR	MUD XC	CRAWLER XG
	HARVESTER	TREKKER	CRAWLER XP
			CRAWLER XR
			HARVESTER
			MUD XC
			TREKKER

SUPERIOR PERFORMANCE & DURABILITY LIFELONG PERFORMANCE • Every tyre is designed and constructed

PREMIUM

3,000+ mile rated (4,828 kilometers)

with longevity in mind

- Pro Armor makes tyres with extra protection exactly where it's needed most the sidewall
- Triple-belted sidewalls keep your tyres more resistant so you can keep going

TOUGH TYRES

- Higher ply ratings mean added protection
- Pro Armor builds 8 or 10-ply rated tyres for higher puncture-resistance

KNOW YOUR WHEELS

STEP 1: SELECT YOUR SERIES

5 = 50-SERIES

STEP 2: CHOOSE YOUR LOAD RATING

1 = <362.9 KG **2** = 363 - 589.7 KG

3 = 590 - 726+ KG

STEP 3: PICK YOUR STYLE

OFFSET / BEADLOCK / COLOR

INCREASE OFFSET FROM STOCK = NARROWER STANCE
DECREASE OFFSET FROM STOCK = WIDER STANCE

KNOW YOUR TERRAIN



- Tread patterns optimized for extreme traction
- Ideal for both hard pack & loose trail



- Provides traction & durability
- Performs in hard sand, jagged rocks or any extreme terrain

Flexible "grippy" tread

Aggressive side bite



 Triple-belted sidewalls to resist puncture

Extra deep treads

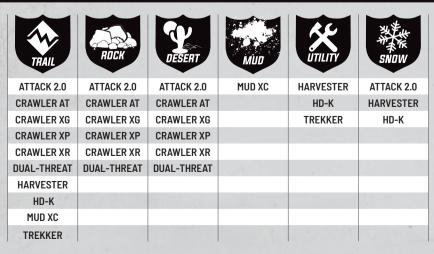
Self-cleaning lugs

 Purpose-built, long lasting tread patterns



- · Handles extreme cold
- Holds shape & provides traction

TYRES BY TERRAIN



WHEELS BY SIZE



TYRES







PRO ARMOR CRAWLER XR

- Premium grip for all terrains, from the trail to the rocks
- Square block profile for even surface contact
- A tougher durometer than the XG to take on the toughest the trail has to offer

			TREAD DEPTH	TYRE WEIGHT	PLY RATING	SIDEWALL BELTS	LOAD RATING
14"	28" × 10" R14 5415536	FRONT/		15 kg		_	517 kg
15"	30" × 10" R15 5418254	REAR	16 mm	16.8 kg	8	3	581 kg









PRO ARMOR CRAWLER XG

- Built to crawl over all obstacles, both large and small
- A soft, sticky compound makes this tyre ideal for both rock crawling and desert running
- \bullet 8-ply, triple-belted ballistic sidewalls resist punctures

			TREAD DEPTH	TYRE WEIGHT	PLY RATING	SIDEWALL BELTS	LOAD RATING
14"	30" × 10" R14 5415616			17 kg			581 kg
15"	28" × 10" R15 5416346	FRONT/ REAR	20 mm	15 kg	8	3	498 kg
15"	30" × 10" R15 5416397			18 kg			630 kg

FRONT/REAR



WHAT CRAWLER ARE YOU?



XR

SINGLE DUROMETER

- Smaller lug height and single durometer gives this high-speed tyre added rigidity and lateral stability when cornering
- Unique lug design excels in hardpack, fast terrain



XG

DUAL-DUROMETER

- Taller lug height and dual-durometer construction
- Perfect balance between high-speed performance, durability and flex in order to grip slick rock







PRO ARMOR CRAWLER AT

- Directional tread for optimum performance
- Greater lug separation for easy mud clean out
- 8-ply, triple-belted ballistic sidewalls resist punctures

			TREAD DEPTH	TYRE WEIGHT	PLY RATING	SIDEWALL BELTS	LOAD RATING	
15"	30" × 10" R15 5417534	FRONT/ REAR	18 mm	16 kg	8	3	581 kg	

FRONT/REAR









NEW

PRO ARMOR CRAWLER XP

- Ideal for overlanding, rock crawling and desert running with a soft, sticky compound
- Built to maneuver over large and small obstacles
- 8-ply, triple-belted ballistic sidewalls with anti-puncture strength

			DEPTH	WEIGHT	RATING	BELTS	RATING	
15"	30" × 10" R15 5418329	FRONT/ REAR	20 mm	17 kg	8	3	580 kg	

FRONT/REAR





AT

DIRECTIONAL LUG PATTERN

- The same taller lug height as Crawler XG, providing more grip and better traction
- Wider lug spacing for excellent mud clean-out



XP

DUAL-DUROMETER

- Channeled outer lugs for superior handling in soft dirt and clay
- Extended side lugs for greater traction on rocks and in sand

TYRES









PRO ARMOR ATTACK 2.0

- Engineered for excellent hard pack performance
- Dual-compound technology and radial construction offer performance in all terrains
- Tight thread pattern for a quieter ride

			TREAD DEPTH	TYRE WEIGHT	PLY RATING	SIDEWALL BELTS	LOAD RATING
15"	28" × 10" R15 5416344	FRONT/	05	15 kg	10	,	503 kg
15"	30" × 10" R15 5416345	REAR	25 mm	17 kg		3	560 kg

TIGHTER TREAD PATTERN = Better traction in hard-pack

DUAL-DUROMETER LUG =

Increased grip & traction in rough

10-PLY RATED =

LARGER 30" SIZE OFFERING = More ground clearance

WHEEL SIZE

& trail traction





PRO ARMOR TREKKER

- Specialized tread design provides a quiet ride
- Graduated lug depth maximizes the contact patch for ultimate predictability
- 8-ply, triple belted nylon construction

			TREAD DEPTH	TYRE WEIGHT	PLY RATING	SIDEWALL BELTS	LOAD RATING
14	27" × 10" R14 5418674			13 kg			490 kg
14	29" × 10" R14 5418675	FRONT/ REAR	11-17 mm graduated	13 kg	8	3	547 kg
15"	30" × 10" R15 5418676			15 kg			560 kg











PRO ARMOR DUAL-THREAT

- Dual-compound technology and radial construction offer performance in all terrains
- Softer durometer rubber on outer edge for overall superior grip and feel
- Harder durometer rubber in the middle for increased traction during acceleration and longer tread life TDEAD

			DEPTH	WEIGHT	RATING	BELTS	RATING
14"	29" × 9" R14 5416342	FRONT		14 kg		_	499 kg
14"	29" × 11" R14 5416343	REAR	16 mm	16 kg	10	3	599 kg

TVDE

DIA GIDEMVII









- Firmer Durometer Rubber = Longer Life
- 2 Softer Durometer Rubber = More Grip

DOORS





FRONT/REAR

PRO ARMOR MUD XC

- Designed as the perfect mud-trail crossover for a smooth ride on the trail and aggressive traction in the mud
- Dual-compound technology with harder durometer lugs promote extended wear, increasing tyre life
- 10-ply construction means added protection in the toughest terrain

			TREAD DEPTH	TYRE WEIGHT	PLY RATING	SIDEWALL BELTS	LOAD RATING
14"	27" × 9" R14 5416947	FRONT		14 kg			531 kg
14-	27" × 11" R14 5416948	REAR		15 kg	10	_	599 kg
14"	29" × 10" R14 5416946	FRONT/	30 mm	18 kg	10	3	630 kg
15"	30" × 10" R15 5418253	REAR		16.8 kg			581 kg









FRONT/REAF

PRO ARMOR HARVESTER

- All-around work horse with tread life of 8,047 km
- Tread pattern designed to withstand anything from the farmyard to the pastures and the trail
- With 10-ply, it can carry the load day in and day out

			TREAD DEPTH	TYRE WEIGHT	PLY RATING	SIDEWALL BELTS	LOAD RATING
14"	27" × 10" R14 5415965	FRONT/ REAR		15 kg	10	3	599 kg
14"	28" × 10" R14 5416347			15 kg			630 kg
15"	30" × 10" R15 5417529	FRONT/ REAR		17 kg			599 kg









PRO ARMOR HD-K

- \bullet Designed to provide a smooth ride and aggressive traction in all riding terrains
- Triple-belted sidewall provides extreme protection and extends the tyre life
- Quad belt tread core offers superior protection and longer tread life

			TREAD DEPTH	TYRE WEIGHT	PLY RATING	SIDEWALL BELTS	LOAD RATING
14"	29" × 10" R14 5417507	FRONT/ REAR	31.75 mm	18 kg	10	3/1 Aramid	598 kg

FRONT/REAR



WHEELS





BEADLOCK REQUIRED











BEADLOCK REQUIRED

BEADLOCK INCLUDED

40-SERIES

4201 4201 0

	Γ: 5.9 kg	LOAD RATING: 408 kg	OFFSET: +9
	Γ: 6.4 kg	LOAD RATING: 590 kg	OFFSET: +9
ACCENT:	FRONT	14" × 7"	1522956-266
	REAR	14" × 8"	1522957-266
MATTE BLACK:	FRONT	14" × 7"	1522956-458
	REAR	14" × 8"	1522957-458

B 4202 O

	T: 5.8 KG	LOAD RATING: 408 KG	OFFSET: +4
	T: 6.1 KG	LOAD RATING: 590 KG	OFFSET: -9
ACCENT:	FRONT	14" × 7"	1522544-266
	REAR	14" × 8"	1522545-266
MATTE BLACK:	FRONT	14" × 7"	1522544-458
	REAR	14" × 8"	1522545-458

4203 BEADLOCK O O

	Γ: 5.9 KG	LOAD RATING: 408 KG	OFFSET: +4
	Γ: 6.6 KG	LOAD RATING: 590 KG	OFFSET: -9
MATTE BLACK:	FRONT	14" × 7"	1522238-458
	REAR	14" × 8"	1522239-458

4204 O

	T: 5.9 KG	LOAD RATING: 408 KG	OFFSET: +4
	T: 6.4 KG	LOAD RATING: 590 KG	OFFSET: -9
ACCENT:	FRONT	14" × 7"	1522546-266
	REAR	14" × 8"	1522547-266
MATTE BLACK:	FRONT	14" × 7"	1522546-458
	REAR	14" × 8"	1522547-458

INNER & OUTER BEADLOCK INCLUDED

3 4205 O

	Γ: 4.8 KG	LOAD RATING: 408 KG	OFFSET: +4
	Γ: 5.7 KG	LOAD RATING: 590 KG	OFFSET: -9
MATTE BLACK:	FRONT	14" × 7"	1521507-521
	REAR	14" × 8"	1521508-521
LUSTER:	FRONT	14" × 7"	1521507-410
	REAR	14" × 8"	1521508-410

3 4301 BEADLOCK

WEIGHT: 7.3 KG	LOAD	RATING: 729 KG	OFFSET: +38
ACCENT:	FRONT/REAR	14" × 7"	152328 ⁴
MATTE BLACK:	FRONT/REAR	14" × 7"	1523283

6 HD DUAL BEADLOCK

WEIGHT: 18 KG	LOAD	RATING: 729 KG	OFFSET: +38
MATTE BLACK:	FRONT/REAR	14" × 7"	1524022-458

1 5201

WEIGHT: 7.8 KG	LOAD RATING: 5	OFFSET: +4	
ACCENT:	FRONT/REAR	15" × 7"	1523184-266
MATTE BLACK:	FRONT/REAR	15" × 7"	1523184-458

50-SERIES

1 5202

WEIGHT: 8.1 KG	LOAD RATING: 5	OFFSET: +4	
ACCENT:	FRONT/REAR	15" × 7"	1523102-266
MATTE BLACK:	FRONT/REAR	15" × 7"	1523102-458

5203 BEADLOCK O O

WEIGHT: 7.3 KG	LOAD RA	OFFSET: +38	
MATTE BLACK:	FRONT/REAR	15" × 7"	1522435-458

6 5204 O

WEIGHT: 6.1 kg	LOAD RATING: 5	OFFSET: +5	
MATTE BLACK:	FRONT/REAR	15" × 7"	1522550-458

5301 BEADLOCK

WEIGHT: 7.7 KG	LOAD RA	ATING: 726 KG	OFFSET: +38	
ACCENT:	FRONT/REAR	15" × 7"	1523282	
MATTE BLACK:	FRONT/REAR	15" × 7"	1523266	

O Lug Nuts required Beadlock sold separately

BEADLOCK RINGS

14" FORGED BEADLOCK RINGS

Machined 1522244-266 4203 Beadlock & HD Dual Beadlock

Matte Black - Replacement 1523146-458 5301 Beadlock & HD Dual Beadlock

15" FORGED BEADLOCK RINGS

Matte Black - Replacement 1523147-458 5203 Beadlock



KNOW YOUR WHEELS

STEP 1: SELECT YOUR SERIES

4 = 40-SERIES

5 = 50-SERIES

STEP 2: CHOOSE YOUR LOAD RATING

1 = < 362.9 kg 2 = 363 - 589.7 kg 3 = 590 - 726 + kg

> **STEP 3: PICK YOUR STYLE** OFFSET / BEADLOCK / COLOR

INCREASE OFFSET FROM STOCK = NARROWER STANCE DECREASE OFFSET FROM STOCK = WIDER STANCE





Triple-belted sidewalls to resist puncture

• Purpose-built, long



WHEEL & TYRE SETS

KNOW YOUR TERRAIN

14" 40-SERIES	TRAIL DUAL-THREAT 29"	NEW TREKKER 27"	MUD MUI 27") XC 29"	UTILITY HARV 27"	ESTER 28"	ROCK CRAWLER XR 28"	CRAWLER XG 30"
4201 O ACCENT	2883146	21	2884272	2884265	2882388	2883225	2882394	2882396
4201 O MATTE BLACK	2883147		2884273	2884266	2882389	2883226	2882395	2882397
4202 ACCENT	2883148	2890907	2884267	2884260	2882383	2883220	2881343	2881560
4202 O MATTE BLACK	2883149	2890905	2884268	2884261	2882384	2883221	2881344	2881561
4203 BEADLOCK O MATTE BLACK BEADLOCKS SOLD SEPARATELY							2881386	
4204 O ACCENT	2883150		2884270	2884263	2882385	2883222	2881355	2881558
4204 O MATTE BLACK	2883151		2884271	2884264	2882386	2883223	2881356	2881559
4205 O LUSTER							2881371	2881564
4205 O MATTE BLACK	2883152		2884269	2884262	2882387	2883224	2881372	2881563
4301 BEADLOCK ACCENT BEADLOCKS PRE-MOUNTED	2883219						2883213	2883211
4301 BEADLOCK MATTE BLACK BEADLOCKS PRE-MOUNTED	2883218						2883212	2883210

POLARIS	
MATTE BLACK 5457498-458	ALL WHEELS
PRO ARMOR	0 9
LUSTER 5453209-410	ALL WHEELS EXCEPT 5203
MATTE BLACK 5453209-458	BEADLOCK & 5204
LUSTER 1523015-410	F007 DF4 D1 00
MATTE BLACK 1523015-458	5203 BEADLOC
MATTE BLACK 1523063-458	5204
12mm × 1.5 SP	LINED LUG NU

REPLACEMENT CAPS

12mm × 1.5 SPLINED LUG NUTS	3
-----------------------------	---

Lug Nuts required



16 SPLINED LUG NUTS WITH WRENCH ADAPTER 2879332 4 SPLINED LUG NUTS WITHOUT WRENCH 2879331

 $12\text{mm} \times 1.5 \text{ SPLINED LUG WRENCH} 2204966$

15	TRAIL			NEW	UTILITY	ROCK		NEW
50-SERIES	ATTA(CK 2.0 30"	CRAWLER AT 30"	TREKKER 30"	HARVESTER 30"	28"	LER XG 30"	CRAWLER XP 30"
5201 ACCENT	2883160	2883169	2889510			2883188	2883179	2889950
5201 MATTE BLACK	2883159	2883168	2889511			2883187	2883178	2889951
5202 ACCENT	2883158	2883167	2889512		2885045	2883186	2883177	2889952
5202 MATTE BLACK	2883157	2883166	2889513	2890916	2885046	2883185	2883176	2889953
5203 BEADLOCK O MATTE BLACK BEADLOCKS SOLD SEPARATELY	2883154	2883163	2889516		2885049	2883182	2883173	2889956
5204 MATTE BLACK	2883155	2883164	2889517		2885051	2883183	2883174	2889957
5301 BEADLOCK ACCENT BEADLOCKS PRE-MOUNTED	2883162	2883171	2889514	2890914	2885047	2883190	2883181	2889954
5301 BEADLOCK MATTE BLACK BEADLOCKS PRE-MOUNTED	2883161	2883170	2889515	2890913	2885048	2883189	2883180	2889955

Lug Nuts required

WAYS TO PURCHASE

INDIVIDUAL WHEELS & TYRES - OR - COMPLETE SETS AS LISTED

DOORS



FEATURES & BENEFITS

PRO HEAVY DUTY SERIES

BEST FOR PLOWING, HEAVY-DUTY OUTDOOR CHORES & TRAIL RIDING

HD HEAVY DUTY SERIES

BEST FOR THE CASUAL OFF-ROAD RIDER

ALL POLARIS ENGINEERED WINCHES COME WITH:

INTEGRATED WIRING, MOUNT, PREASSEMBLED

HOOK WITH STRAP

CUT STEEL GEARS & SEALED DRIVETRAIN

SEALED PERMANENT MAGNET MOTOR



Retrieve cable 5x as fast as standard mode on other Polaris winches. Get back to riding or complete your task quicker.

- Set winch dial to N (Neutral) to manually pull the rope out and secure the hook to your anchor point
- Set winch dial to L (Low) for maximum pulling power while winching your load
 Set winch dial to H (High) for retrieving the rope
- 5x faster with Rapid Rope Recovery



NOT AVAILABLE

AUTO STOP TECHNOLOGY



Auto Stop technology protects and extends the life of your winch by automatically stopping the winch at the end of pull to prevent over-spooling. While plowing, it prevents the plow frame from bending by stopping the winch once the plow has been lifted.



ADD AUTO STOP UPGRADE 2881288 SYNTHETIC ROPE REQUIRED



PREMIUM SYNTHETIC ROPE

With its lightweight, yet extremely strong, design and superior flexibility, this 15 m long synthetic rope is easy to handle and can stand up to any tough job.



ADD SYNTHETIC ROPE 2879187



WIRELESS REMOTE

This convenient remote operates your Polaris winch wirelessly from within 15 m of the vehicle. Operate your winch safely outside your vehicle while on the job site or trails.



ADD WIRELESS REMOTE 2881287



MODEL

GENERAL XP 1000/4 '20-24 GENERAL 1000/4 '19-24

2,041 kg

2883861

2,041 kg

TOP SELLER 2883860

100SE A PLOW SYS

ᆵ

BUILD A PLOW SYS:

ij

PLOWS & TRACKS

PLOW SYSTEMS (WINCH REQUIRED, SOLD SEPARATELY)

Choose a Glacier Plow System, designed to help you get the most out of your GENERAL during snowy months. Select a system based on your plowing needs with premium add-ons including a hydraulic lift system or additional plow accessories.

GLACIER PRO HD PLOW SYSTEM WITH HYDRAULICS

- System includes:
 Mount (2881763)
- Frame (2880260) • 183 cm Steel Plow (2880270)
- Hydraulic Angle (2889052)
- Hydraulic Controller (2883391)
- Plow Markers (2872726)
- Plow Deflector (2858541)

»3880014

GENERAL XP 1000/4 '20-24 GENERAL 1000/4 '16-24

Requires lift method: See winches below.

GLACIER PRO HD PLOW SYSTEM

System includes:
• Mount (2881763)

- Frame (2880260)
- 168 cm Poly Plow (28802<u>69)</u>

»3880015

GENERAL XP 1000/4 '20-24 GENERAL 1000/4 '16-24

Requires lift method: See winches and hydraulic lift options below.

GLACIER HD PLOW SYSTEM

- System includes:
 Mount (2883256)
- Frame (2882927)
- 183 cm Steel Plow (2889307)

»3880016

GENERAL XP 1000/4 '20-24 GENERAL 1000/4 '16-24

Requires lift method: See winches and hydraulic lift options below.



GLACIER PRO HD GIVES YOU

183 cm or 168 cm Blades

Choice of poly or steel

Manual angle system standard







168 cm POLY BLADE

STEP 5

BEST FOR BIG JOBS YEAR AFTER YEAR

CREATE YOUR
PLOW SYSTEM

GENERAL XP 1000/4 '20-24

GENERAL 1000/4 '16-24

STEP 1 **SELECT A MOUNT**

2881763

STEP 2 SELECT A FRAME

TOP SELLER

2880260

Polaris PRO HD 2,041 kg Winch 2883861

GENERAL XP 1000/4 '20-24 GENERAL 1000/4 '19-24

Hydraulic Plow Angle

SELECT A LIFT METHOD

2889052

STEP 3

GENERAL 1000/4 '16-18

Hydraulic Plow Controller 2883391

GENERAL XP 1000/4 '20-24 GENERAL 1000/4 '16-24

STEP 4 SELECT A BLADE

TOP SELLER 183 cm Steel 2880270

168 cm Poly

2880269

TOP SELLER 168 cm Steel

2880268

SELECT ACCESSORIES

183 cm Blade Snow Deflector 2858541 183 cm HD Wear Bar 2879875

183 cm Wear Bar 2204976 168 cm Blade Snow Deflector 2879866

168 cm HD Wear Bar 2879868

168 cm Wear Bar 2879867

Plow Marker 2872726 168 cm Blade Plow Shoe 2208864

Shear Pin 2205527

Replacement T Shear Pin 2204829 Extension for Tracks 2880267

Heavy Duty Deflector 2884160

***GLACIER** HD PLOW SYSTEM

GLACIER HD GIVES YOU

168 cm Blades Choice of poly or steel Manual angle system standard







168 CM POLY BLADE 168 CM STEEL BLADE BEST FOR BIG JOBS YEAR AFTER YEAR

Choose a steel blade for longevity and increased rigidity or a lightweight non-stick, poly blade that's easier on plowing surfaces.

PLOW SYSTEM
GENERAL XP 1000/4 '20-24
GENEDAL

LUW SYSTEM	SELE
ENERAL	2883

1000/4 '16-24

CT A MOUNT

3256

STEP 1

STEP 2 SELECT A FRAME

2889307

STEP 3 SELECT A LIFT METHOD

Polaris HD 2,041 kg Winch

GENERAL XP 1000/4 '20-24 GENERAL 1000/4 '19-24

STEP 4 SELECT A BLADE

168 cm Poly 2880269

TOP SELLER

168 cm Steel 2880268

STEP 5 SELECT ACCESSORIES

168 cm Blade Snow Deflector 2879866 168 cm HD Wear Bar 2879868

168 cm Wear Bar 2879867 Plow Marker 2872726 168 cm Plow Shoe 2208864

Shear Pin 2205527 Replacement T Shear Pin 2204829



PROSPECTOR PRO TRACK MOUNTS

- Install in place of tires and wheels. Tracks sold separately.
- »2880649 GENERAL 1000/4 '16-24
- »2885117

GENERAL XP 1000/4 '20-24

PROSPECTOR PRO 2.0 TRACK SYSTEM

»2889487

GENERAL 1000/4 '16-24 GENERAL XP 1000/4 '20-24

If using Glacier Pro Plow System, Track Plow Extension is required (2880267)



P&LARIS

Think Outside

Polaris reserves the right to withdraw any product from sale or change specifications and pricing without notice. Confirm model specifications and availability with your Polaris Dealer prior to ordering. The Polaris range is not intended for and may not be registered for on-road use. All photography taken with professional riders and drivers. For your safety, always operate Polaris products as instructed in the product manual and on warning labels. Never carry passengers on any product not designed for such use. Preserve your future riding opportunities by showing respect for the environment, local laws and the rights of others. Avoid excessive speeds and be particularly careful on difficult terrain. Polaris Sales Australia Pty Ltd ABN 62 088 081 949.